INTRODUCTION

The Multi-Plate Radiation Shield protects temperature and relative humidity sensors from error-producing solar radiation and precipitation. This shield relies on a combination of plate geometry, material and natural ventilation to provide effective shielding.

INSTALLATION

The Multi-Plate Radiation Shield is designed to be mounted on a relatively flat open area. For best performance, the shield should be placed in a location with the following characteristics:

- Good air circulation around shield.
- Away from large masses (asphalt, masts, solar panels) especially metal items.
- Away from building exhaust vents, electrical machinery and motors.
- Away from standing water, water fountains and sprinklers.

MAINTENANCE

The Multi-Plate Radiation Shield requires no regular maintenance in normal use. Dirt or dust accumulation on the plates and bracket can be cleaned with soap and water. **Do not use solvents.**

SPECIFICATIONS

Sensor Mounting:

Model 41003:

Universal adapter for sensors up to 16mm diameter. Model 41003P-24:

A 24mm adapter for standard YOUNG sensors. Model 41003P:

Custom sensor adapter that can be machined for sensors up to 26mm diameter.

Radiation Error: 1080 W/m² intensity

0.4°C (0.7°F) RMS @ 3 m/s (6.7 mph)

0.7°C (1.3°F) RMS @ 2 m/s (4.5 mph)

1.5°C (2.7°F) RMS @ 1 m/s (2.2 mph)

Construction:

UV stabilized white thermoplastic plates.

Stainless Steel Plate Studs.

Aluminum mounting bracket, white powder coated.

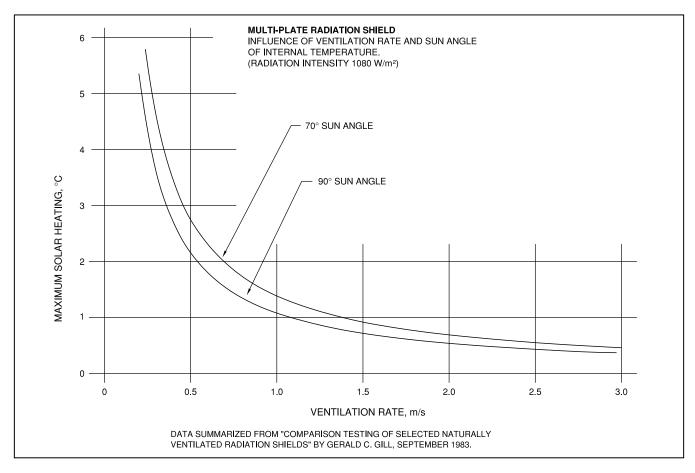
Stainless steel U-bolt mounting clamp.

Dimensions:

13 cm (5.1 in) D \times 27 cm (10.6 in) H Mounting fits vertical pipe 25-50 mm (1-2 in) diameter

Weight:

Net wt 0.7 kg (1.6 lb) Ship wt 1.4 kg (3.2 lb)



References containing additional information about development and applications of the Multi-Plate Radiation Shield are listed below in chronological order:

Gill, G.C., "Development of a Small Rugged Radiation Shield for Air Temperature Measurements on Drifting Buoys", Report to NOAA Data Buoy Office for Development Contract #01 -7-038-827 (IF) 1979, 23 pp, 17 figs.

Gill, G.C., "Comparison Testing of Selected Naturally Ventilated Solar Radiation Shields", Report to NOAA Data Buoy Office for Development Contract #NA-82-OA-A-266, 1983, 15 pp., 15 figs.

Gammill, B., "Temperature Sensor Shield Comparison" Internal Test Report, Physical Science Laboratory, New Mexico State University, 1985.

Payne, R.E., "Air Temperature Shield Tests", WHOI-87-40, Woods Hole Oceanographic Institution, 1987, 22 pp.

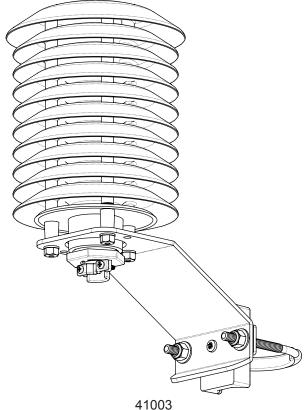
Payne, R.E., "The MR: A Meteorological Data Sensing, Recording and Telemetering Package for Use on Moored Buoys", Journal of Atmospheric and Oceanic Technology, Vol. 5, No. 2, 1988, pp. 286-297.

Crescenti, G.H., Payne, R.E., and Weller, R.A., "Improved Meteorological Measurements from Buoys and Ships (I MET): Preliminary Comparison of Solar Radiation Air Temperature Shields", WHOI.-89-46/IMET TR-89-03, Woods Hole Oceanographic Institution, 1989, 53 pp.

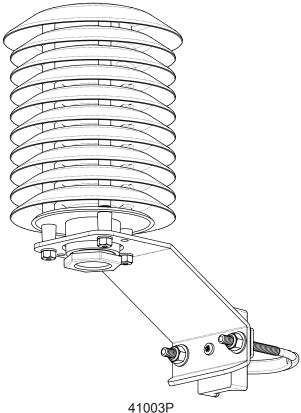
Weller, R.A., and Hosom, D.S. "Improved Meteorological Measurements from Buoys and Ships for the World Ocean Circulation Experiment", Proceedings Oceans '89, Seattle, IEEE, 1989, pp. 1410-1415.

Fougere, A.J., Brown, N.L., and Hobart, E., "Digital Output Temperature Sensing Module for Oceanographic & Atmospheric Measurements", Proceedings Marine Instrumentation '90, San Diego, Marine Technology Society, 1990, pp. 46-51.

Anderson, T., and Mattison, I., "A Field Test of Thermometer Screens", Report 900426, Swedish Meteorological and Hydrological Institute, 1990, 15 pp., 19 figs.



Multi Plate Radiation Shield Sensor Diameter 0-16mm



Multi Plate Radiation Shield 41003P-24 for standard YOUNG Pobes 41003P Customer Specified Adapter